

Introduction To Regenerative Business

LA JOLIE PROD







Every Week, For 10 weeks



The videos (approx. 45 min per week)




Case Studies (approx. 15-30 min per week)

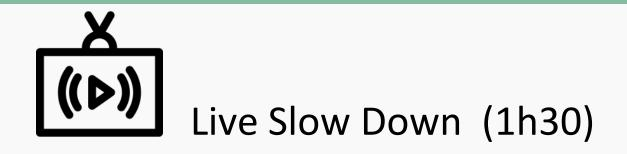


Interviews with Pathfinders (approx. 30 min per week)

1h30/week







3h/week

Overview





Butterfly School

A 10-week digital training course to develop the ability to :

Your business as a living system, contributing to wider living systems.

Foster A community of pioneers, committed to the path of regenerative business.

Master 9 living principles in your daily work and life.

> Discern How a living company interacts with and impacts its living ecosystems, in a rigorous and structured way.

Identify

See

The potential for creating business opportunities by putting a regenerative approach into action



Recognise

The key steps towards regenerative business in your company.

Butterfly Course



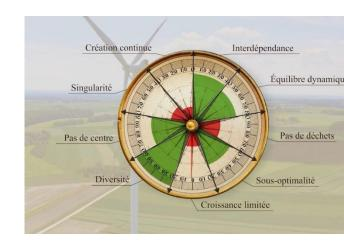
Week 1 Drawing on the principles of life



Week 6 Analysing live cases (1/2)



Week 2 Deconstructing Volumetric Growth



Week 3 Encountering regenerative business (1/2)



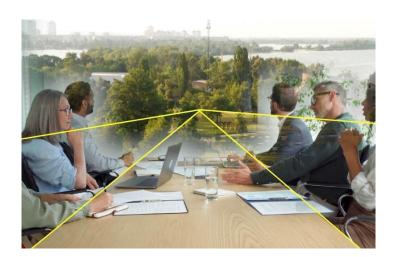
Week 7 Slow Down



Week 8 Analysing live cases (2/2)



Week 4 Slow Down



Week 5 Encountering regenerative business (2/2)



Week 9 Slow Down



Week 10 Preparing for tomorrow

W Butterfly

Detailed program

Week 1: Inspired by the principles of life Total videos: 45 minutes Role-playing: between 5 min and 1h (optional) Interview with scouts: 60 min (optional) Live Discern: 1h30 (optional)

Week 2:

Deconstructing volumetric Growth

Total videos: 50 minutes Case studies: between 5 min and 30 min (optional) Interview with scouts: 80 min (optional) Live Slow Down: 1h30 (optional) Live Discern : 1h30 (optional)

Week 3:

Encountering regenerative business (1/2)Total videos: 45 minutes Role-playing: between 5 min and 1h (optional) Interview with scouts: 60 min (optional) Live Slow Down: 1h30 (optional) Live Discern: 1h30 (optional)

Week 4 : Break

Encountering regenerative business (2/2)Total videos: 40 minutes Case studies: between 5 min and 45 min (optional) Interview with scouts: 50 min (optional) Live Slow Down: 1h30 (optional) Live Discern: 1h (optional)

Week 5 :

Week 6 : Analysing life cases (1/2)

Total videos: 1h40 minutes Case studies: between 5 min and 30 min (optional) Interview with scouts: 70 min (optional) Live Slow Down: 1h30 (optional) Live Discern : 1h30 (optional))

Week 7 : Break

Week 8 : Encountering life cases (1/2)Total videos: 2H Case studies: between 5 min and 30 min (optional) Interview with scouts: 60 min (optional) Live Slow Down: 1h30 (optional) Live Discern : 1h30 (optional)

Week 9 : Break

Week 10 : Preparing for tomorrow Total videos: 60 minutes Role-playing: between 5 min and 30 min (optional) Interview with scouts: 60 min (optional) Live Slow Down: 1h30 (optional) Live Discern : 1h30 (optional))



General information

| PREREQUISITES: no prerequisites | VENUE: Dista |
|--|---------------------------------|
| | TEACHING RE |
| TRAINING OBJECTIVES: | Assessment o |
| - Know how to name the 9 principles of living systems | Training sessi |
| - Understand how to apply these 9 principles of living systems to life and to your business | Alternating th |
| Be able to cite concrete examples of businesses practices aimed at moving towards | Case studies o |
| regenerative processes. OFFICIAL TIME : 32 hours | Online instru |
| | EVALUATION |
| TARGET AUDIENCE: For professionals only | An assessmer |
| | An assessmer have acquired |
| TERMS AND CONDITIONS : | FOLLOW-UP : |
| Registration is open 2 to 3 months before the start of the course. | Trainees recei |
| The average training start date depends on the period in which you wish to train. However, we can start your training within 90 working days of initial contact. Please contact us for more information. | An end-of-tra trainees after |
| | Course mater |
| RATES : | on the EDAPP |
| €1000 excl. VAT/person, for self-employed entrepreneurs and NGOs | ACCESSIBILIT |
| €2000 excl. VAT/person, for businesses | school@butte |

ance learning via the EDAPP platform and live zoom sessions

ESOURCES:

- of participant needs and profile
- sions grouped into modules
- theoretical and practical content
- of companies whose initiatives are analysed using the tools provided at the start of the course
- actional videos and practical exercises in sub-groups during live sessions

METHODS :

- ent is carried out at the start of the course to evaluate your initial level.
- ent is carried out at the end of the course, to check your knowledge and validate the skills you ed.

- eive an invitation to attend before the course.
- raining certificate mentioning the objectives, nature and duration of the course is given to er the training.
- erials are available to trainees from the start of training until 6 months after the end of training P platform.
- **TY:** If you have any specific disability-related requirements, please contact us directly at terfly-regen.com to discuss your training needs.